Document downloaded from:

http://hdl.handle.net/10251/134140

This paper must be cited as:

Toselli, AH.; Vidal, E.; Puigcerver, J.; Noya-García, E. (2018). Probabilistic multi-word spotting in handwritten text images. Pattern Analysis and Applications. 22(1):23-32. https://doi.org/10.1007/s10044-018-0742-z



The final publication is available at https://doi.org/10.1007/s10044-018-0742-z

Copyright Springer-Verlag

Additional Information

# Probabilistic Multi-Word Spotting in Handwritten Text Images

Received: date / Accepted: date

**Abstract** Keyword spotting techniques are becoming cost-effective solutions for information retrieval in handwritten documents. We explore the extension of the single-word, line-level probabilistic indexing approach described in our previous works to allow for page-level search of queries consisting in Boolean combinations of several single-keywords. We propose heuristic rules to combine the single-word relevance probabilities into probabilistically consistent confidence scores of the multi-word boolean combinations. An empirical study, also presented in this paper, evaluates the search performance of word-pair queries involving *AND* and *OR* Boolean operations. Results of this study support the proposed approach and clearly show its effectiveness. Finally, a web based demonstration system based on the proposed methods is presented.

Keywords Handwritten Text Processing  $\cdot$  Keyword Spotting  $\cdot$  Multi-word Boolean Queries  $\cdot$  Image Processing  $\cdot$  Pattern Recognition

## **1** Introduction

In recent years, large collections of historical handwritten documents are being scanned into digital images, in order to make them available through web sites of libraries and archives all over the world. However, the wealth of information conveyed by the text captured in these images remains largely inaccessible. Transcribing such documents by paleography experts is usually very expensive. Consequently, to exploit and make profit of such mass-digitization efforts, affordable information retrieval methods are required which allow the users to accurately and efficiently search for textual contents in large collections of *untranscribed* handwritten text images. This is one of the goals of projects such as HIMANIS<sup>1</sup> [3] and READ,<sup>2</sup> where probabilistic indexing methods based on *line-oriented word-segmentation-free Keyword Spotting* (KWS) are being developed [27,29]. These methods rely on the same models used in handwritten text recognition (HTR), such as *recurrent neural networks* (RNNs) [11,7,24]

Address(es) of author(s) should be given

<sup>&</sup>lt;sup>1</sup> https://www.himanis.org

<sup>&</sup>lt;sup>2</sup> https://read.transkribus.eu

or *hidden Markov models* (HMM) [2, 30, 26] for optical modeling, and *N*-grams for language modeling. Using these models, probabilistic word indices are built, assuming the finest search unit is the line image; that is, whole line images are analyzed to determine the degree of confidence that each given keyword appears in the image.

However, for searching in large collections involving millions of page images, line-level indexing can be less than adequate. The storage space required for the fine-grained line-level indices might become prohibitive and, on the other hand, a coarser, page-level search can be more than enough in most applications. Moreover, aiming at practical applications involving the search of general information in large image collections, we consider queries consisting in *Boolean combinations* of *multiple words*.

Boolean multi-word search can be implemented using any of the single-word KWS systems cited above. First, each word of the query is spotted separately, obtaining a set of spots (that is, lines or regions) in which each word is likely to appear above the specified confidence threshold. Then, set union, intersection and complement operations are applied to the resulting single-word spot sets to obtain the resulting set of spots of the given Boolean combined query. Yet, this still needs proper ways to combine the single-word confidence scores into the overall score of the Boolean query and check whether the combined score is higher than the given threshold.

An example of this approach is [21], which presents a (segmentation-based) KWS approach for multi-word queries formulated only with *AND/OR* Boolean operations. However this approach has two main drawbacks: First, it requires a (perfect in the experiments of [21]) segmentation of all the images into individual words, which is obviously not affordable in practice for large image collections. And second, the implementation of the *AND* operation is inconsistent in probabilistic terms.

Clearly, only if the spotting scores are well normalized and probabilistically sound, we can follow standard probability laws to study how to consistently and adequately combine these scores. This is the idea we follow in all our works on KWS. Here, we extend the line-level indexing approach described in [29,27] to build probabilistic word indices at the page-level. In addition, we explore the feasibility of Boolean combination of single-word queries by introducing heuristic, albeit probabilistically consistent confidence score combination rules. Empirical results for page-level *AND* and *OR* word-pair Boolean queries are reported which support the consistency and usefulness of the proposed approach. This paper complements the work presented in [18] by reporting a new, larger empirical study aimed to measure the precision-recall performance of the different types of multi-word queries in a comparable way. It also includes a description of a real handwritten information retrieval system implemented using the proposed methods.

The rest of the paper is organized as follows. Sec. 2 overviews the probabilistic framework of single-keyword indexing and Sec. 3 introduces the probabilistic spotting scores proposed to support multi-word queries with Boolean operators. Dataset, evaluation measures, query selection and experimental set-up are presented in Sec. 4 and the empirical results are reported in Sec. 5. Sec. 6 outlines a demonstration system built following the proposed approach. Finally, Sec. 7 summarizes the work presented, draws conclusions and outlines future work.

# 2 Single-word Probabilistic Indexing

The indexing approach proposed in this work follows the KWS ideas originally presented in [27]. Here, a probabilistic word index is built at the page level. Let a page image, **x**, be represented by their *L* text line images,  $\mathbf{x}_1, \ldots, \mathbf{x}_L$ . In turn, let each text line  $\mathbf{x}_l$  be described as a "frame sequence":  $\mathbf{x}_l = x_{l1}, x_{l2}, \ldots, x_{lJ_l}$ , A frame is a subimage of  $\mathbf{x}_l$  composed of some (or maybe one) contiguous line image columns, or a feature vector extracted from such subimage (typically used with HMMs [23]). For each query word *v* and each page image  $\mathbf{x}$ , a score  $S(\mathbf{x}, v)$  is obtained which measures how likely is the event "keyword *v* is written in  $\mathbf{x}$ ", or re-phrased as "page image  $\mathbf{x}$  is relevant for keyword *v*". This score is computed as:<sup>3</sup>

$$S(\mathbf{x}, v) \stackrel{\text{\tiny def}}{=} \max_{1 \le l \le L} \max_{l \le j \le J_l} P(v \mid \mathbf{x}, l, j)$$
(1)

where  $P(v | \mathbf{x}, l, j)$ , called *line-level frame word posterior*, is the probability that the word *v* is present in the page image **x** at line *l* and frame position *j*.

As shown in [27], the line-level frame word posteriors required for Eq. (1) can be accurately and efficiently computed for each word v in a given lexicon or vocabulary V, using the same kind of optical, lexical and language statistical models as those used in HTR. In most previous works, N-grams and HMMs/RNNs have been used for language and character optical modeling, respectively. These models are trained from moderate amounts of training images accompanied by the corresponding transcripts using well known statistical estimation techniques [12, 11]. The lexicon, V, on the other hand, is also obtained from the training transcripts and possibly expanded with additional words obtained from other relevant texts, if they are available. Using these models,  $P(v | \mathbf{x}, l, j)$  is computed for each l using a word-lattice, which is in turn obtained through an extension of the conventional process used to decode  $\mathbf{x}_l$  into its best transcript [27].

Since  $P(v | \mathbf{x}, l, j)$  is a well-defined discrete probability function, the score  $S(\mathbf{x}, v)$  given in Eq. (1) can be properly used to define the following Bernoulli distribution:

$$P(R \mid \mathbf{x}, v) \stackrel{\text{def}}{=} \begin{cases} S(\mathbf{x}, v) & R = 1\\ 1 - S(\mathbf{x}, v) & R = 0 \end{cases}$$
(2)

where the random variable *R* represents the event "page image **x** is relevant for keyword *v*". In order to explicitly assume this probabilistic meaning of  $S(\mathbf{x}, v)$ , from now on we will refer to it as  $P(R = 1 | \mathbf{x}, v)$ , or simply  $P(R | \mathbf{x}, v)$ .

To produce the probabilistically index of a page image  $\mathbf{x}$ ,  $P(R | \mathbf{x}, v)$  is computed for all  $v \in V$  and non-negligeable values are retained. This (moderately intensive [27], but *off-line*) computation is carried out for all the images of the collection to be indexed. The resulting values are stored into an adequate database or data structure,  $\mathcal{D}$ , along with geometrical information about the location and size of v within  $\mathbf{x}$ . Then for a given (single-keyword) query w,  $\mathcal{D}$  is searched for those entries  $\mathbf{x}$  such that  $P(R | \mathbf{x}, w) > \tau$ , where  $\tau$  is a threshold more or less explicitly specified by the user along with w itself. The off-line indexing phase avoids heavy computations during user's query look-up and permits extremely fast query processing.

<sup>&</sup>lt;sup>3</sup> In practice, the values of l and j associated to the maximum are also obtained. To deal with multiple instances of the same word in **x**, not only a single maximum but the *N* highest maxima are actually retained.

# 3 Multi-keyword Spotting

To simplify notation, in this section  $P(R \mid \mathbf{x}, v)$  will be just denoted as  $P(R_v \mid \mathbf{x})$ . Moreover, we restrict the discussion to a fixed page image  $\mathbf{x}$ , so it can be dropped from the formulation. This way,  $P(R \mid \mathbf{x}, v)$  becomes just  $P(R_v)$ .

We are interested in queries that are Boolean combinations of several keywords,  $v_1, ..., v_M$ , using the three basic Boolean operators: *OR*, *AND* and *NOT*, respectively denoted as " $\lor$ ", " $\land$ " and " $\neg$ ". The relevance of **x** for an *m*-fold *AND* query is then written as  $R_{v_1} \land R_{v_2} \cdots \land R_{v_M}$ , or just  $R_1 \land R_2 \cdots \land R_M$ , for the sake of further simplifying notation. Similarly, the event for an *OR* query is denoted as  $R_1 \lor R_2 \cdots \lor R_M$ .

Computing the probability of events associated with arbitrarily complex combinations of these Boolean operators can become very complex and, moreover, even for the simplest cases, the probabilities of conditional dependencies (which can hardly be ignored) are needed. Therefore, in this paper we propose convenient, efficiently computable approximations, based on the early works of Boole and Fréchet [5,9,10], and we assess their suitability for multi-word KWS through empirical tests presented in Secs. 4 and 5. These approximations are:

$$P(R_1 \wedge R_2 \cdots \wedge R_M) \approx \min(P(R_1), P(R_2), \dots, P(R_M))$$
(3)

$$P(R_1 \vee R_2 \cdots \vee R_M) \approx \max(P(R_1), P(R_2), \dots, P(R_M))$$
(4)

In addition, the relevance probability of the *NOT* operator applied to a Boolean query combination, *B*, is computed as:

$$P(\neg B) = 1 - P(B) \tag{5}$$

Using these equations, the (approximate) relevance probability of any arbitrary Boolean combination of single-keyword queries can be easily and very efficiently computed. For example, to search for image regions containing both the words "*cat*" and "*dog*" but none of the words "*mouse*" or "*rabbit*" the relevance probability will be computed as:

$$P(R_1 \wedge R_2 \wedge \neg (R_3 \vee R_4)) \approx$$
$$\min(P(R_1), P(R_2), (1 - \max(P(R_3), P(R_4))))$$

where the events  $R_1, R_2, R_3$  and  $R_4$  correspond to the keywords "*cat*", "*dog*", "*mouse*" and "*rabbit*", respectively.

# **4** Experiments

To assess the effectiveness of the proposed multi-word query spotting approach, several experiments were carried out. The dataset, the evaluation measures and the experimental setup are presented in this section.

## 4.1 Dataset

The whole set contains more than 80000 images of manuscripts written by the renowned English philosopher and reformer Jeremy Bentham (1748-1832) and his secretarial staff [6]. Page images of the Bentham collection (see examples in Fig. 1) generally require non-trivial preprocessing and layout analysis to deal with noisy and/or faint writing, marginal notes, stamps, skewed images, lines with different slope in the same page, variable slant, inter-line text, etc.

4.5+

Fig. 1 Examples of Bentham page images.

From the Bentham data currently available, a dataset of 433 page images is used in this work. This dataset contains nearly 100000 running words from a vocabulary of more than 9000 different words. Table 1 summarizes the basic statistics of this dataset.

**Table 1** Basic statistics of the Bentham dataset used in this work. A *token* is any non-blank sequence of characters, while a *word* is assumed not to contain punctuation marks and each punctuation mark is considered a "word" by itself. "OOV" means "out of vocabulary".

Number of:	Training	Validation	Test	Total
Pages	350	50	33	433
Lines	9 1 9 8	1 415	860	11 473
Running tokens	76 675	11 588	6955	95 218
Different tokens	12 220	3 265	2 282	13978
Character set size	86	86	86	86
Running words	86 075	12 962	7 868	106 905
Vocabulary size	8 6 5 8	2 7 0 9	1 946	9716
OOV running words (%)	-	6.62	5.30	-
OOV words (%)	-	25.14	19.37	-

The dataset was divided into three subsets for training, validation and test, respectively encompassing 350, 50 and 33 images. Since it was not possible to accurately identify the writers in all cases, the pages were shuffled before distributing them over these three subsets. This means that some writers can appear both in the training and in the test sets. For each page image, text line regions were automatically obtained and manually revised. Note that a non-negligeable number of these regions are short lines; for example, 9.5% of them contain just one word.

This dataset is exactly the same used in the ICFHR'14 hanwritten text recognition competition [1], which is also part of the dataset used in the ICFHR'14 KWS competition [19]. On the other hand, it was employed as the training set of the IC-DAR'15 KWS competition [20], with a test set of 70 pages. This test set was larger than the one used in this work, but the query set (243 single words) was much smaller (see Sec.4.2). Finallly, the size of the dataset used here is comparable to that of other standard datasets used for KWS benchmarking: George Washington [15] (20 pages), IAMDB [17] (1 539 small form images), Parzival [8] (45 pages), etc.

#### 4.2 Query Selection

As commented in Sec. 1, the empirical study presented in this paper explores the performance of handwritten text KWS for queries composed of one or two keywords, combined using the two Boolean operators *AND* and *OR*. Both for single and wordpair queries, the individual words were selected from a subset of *training* words.<sup>4</sup> This subset, referred to as S, was composed of 3293 words whose frequency of occurrence in the training partition ranges from 2 to 10. This avoids including most *stop words* (generally with word frequencies greater than 10) and also many (singleton) words that are unlikely to appear in the test partition. In order to test word-pair *AND/OR* queries, a set, S2, of all the 5420278 pairs of different words in S was also generated.

Despite the selection criteria adopted, only a relatively small subset of 674 words from S does appear in the test images. The corresponding single-word queries are called "*pertinent*", while all the other queries are called "*non-pertinent*". Similarly, not all the word-pairs in S2 are pertinent for *AND* and *OR* query types. The total (maximum) number of pertinent queries which can be composed for each query type are reported in Table 2, along with the other figures mentioned above. The table also shows the corresponding maximum ratio,  $r_{max}$ , of non-pertinent with respect to pertinent queries.

For the experiments carried out in this work, both S and S2 were adequately *sampled* in order to produce query sets with increasing ratios, r, of non-pertinent with respect to pertinent queries. To produce a query set with a given ratio r, first all the pertinent queries of the type considered were included in the set and then the remaining queries available for this type were randomly sampled one by one without replacement until the ratio r was reached. Following this procedure, 14, 12 and 15 query sets with increasing r (ranging from 0 to 32, c.f. Sec.5) were generated for

<sup>&</sup>lt;sup>4</sup> In many works on KWS, query sets are selected from the *test* data instead. This guarantees that all the queries are pertinent, which is a favorable setting with respect to the criterion adopted in this work.

	Query type	Total	Pertinent	r <sub>max</sub>
Queries	Single	3 293	674	3.89
	OR	5 420 278	1992007	1.72
	AND	5 420 278	11784	458.97
Query Events	Single	108 669	836	128.99
	OR	178 869 174	2739674	64.29
	AND	178 869 174	12438	14379.86

**Table 2** Basic statistics of the *SINGLE*, *AND* and *OR* pools of queries generated. The maximum ratios,  $r_{max}$ , between non-pertinent and pertinent queries and events for each type of query are also reported.

*SINGLE, AND* and *OR* query types, respectively. The ranges of sizes of these sets were: 674–3293, 11784–925880, and 992007–5395078, for the *SINGLE, AND* and *OR* query types, respectively.

In page-level KWS experiments, in addition to the number of queries, the total number of *query events*, that is, the number of pairs composed of an image and a query, is also informative. A query event is *pertinent* if the page image is relevant for the query (i.e., the query is actually written in the image). Table 2 also shows the event-level information for the different query types. It is worth noting that the maximum proportions,  $r_{max}$ , of non-pertinent with respect to pertinent *query events* are much larger in this case than when measured just in terms of plain queries.

Clearly, spotting *non-pertinent* queries is challenging, since the system may erroneously find other similar queries, which may lead to important precision degradation. Overall, the selected queries constitute rather challenging sets.

#### 4.3 KWS Evaluation Measures

To assess KWS effectiveness, we employed the standard *recall* and *interpolated precision* measures, which are functions of a threshold used to decide whether a relevance probability  $P(R \mid \mathbf{x}, v)$  (see Eq. (2)) is high enough to assume that a word v is in the page  $\mathbf{x}$ . Interpolated precision is widely used to avoid cases in which plain precision can be ill-defined [16]. Moreover, the popular scalar measure called *average precision* (AP) [33,22] and the so-called *R-precision* (RP) are also used. The AP is defined as the area under the Recall-Precision curve. On the other hand, the most simple RP measure is defined as the precision (or recall) for some not null threshold such that *recall* is equal to *interpolated precision*. In addition, the maximum value of the *harmonic mean* of precision and recall, called  $F_1$ -measure, is used also to assess the overall behavior of a search and retrieval system.

## 4.4 System Setup

In order to build the page-level index, transcribed line images of the training partition were used to train both the optical, and language models.

In this work hidden Markov models (HMMs) are used for optical modeling. 86 left-to-right character HMMs were trained from the line images, represented as 24dimensional feature vector sequences computed according to [14]. HMM training consisted in 20 iterations of the Embedded Baum Welch algorithm [32, 12], followed by 10 iterations of Lattice Based Extended Baum-Welch Discriminative Training, as described in [31]. Likewise, for better lexicon and language model training, an improved text tokenization was applied which rules white-space among words, punctuation marks and digits (see Tab. 1 and [25]). A 2-gram word language model was trained using the Kneser-Ney back-off smoothing technique [13]. Meta-parameters associated with 2-gram and HMM training (grammar scale factor, word insertion penalty, number of states per HMM and number of Gaussians per state) were tuned using the validation partition. See [25] for more details about these settings.

Finally, using the previously trained models, page-level posterior probabilities of single-word queries,  $P(R \mid \mathbf{x}, v)$ , were obtained as in Eq. (2) (see Sec. 2), as well as the corresponding probabilities for *AND* and *OR* word-pair queries, according to Eqs. (3-4).

While HMM optical modelling is adopted in this work, it is worth noting that the proposed probabilistic KWS methods, both for single-word and multi-word Boolean queries, can easily be implemented on top of any kind of character-level optical modelling approach. In future works we plan to test the impact of better optical modelling using Convolutional/Recurrent Neural Networks, as in [3].

### **5** Results

As shown in Table 2, the maximum ratios ( $r_{max}$ ) between non-pertinent and pertinent queries are all larger than 1. This ratio is specially large for *AND* queries. In the experiments presented in [18], the whole query sets of Table 2 were used to measure and compare KWS performance for the different query types. This was notoriously unfair for *AND* queries, because the vast majority of them (99.78%) were non-pertinent. In [18], this led to significantly lower KWS performance for *AND* queries which in turn misled to the conclusion that *AND* queries were somehow more "difficult" than *SINGLE* and *OR* queries.

As mentioned in Sec. 1, in this work we present new empirical results using adequately balanced query sets which allow us to fairly compare the KWS performance of the different query types. To this end, query sets of increasing ratio, r, of nonpertinent queries were generated for the each type of query, as explained in Sec. 4.2. This ratio was varied in a wide range in order to accurately measure the negative impact on KWS performance of including increasing amounts of non-pertinent queries. The results of this study are shown in Fig. 2, which plots the average precision (AP) as a function of r, for the three types of queries considered.

For *r* lower than 0.5, the three query types achieve similarly good performance, with AP values greater than 0.92. For larger values of *r*, AP tends to degrade rather rapidly for all query types, but somewhat more smoothly for *AND* queries. It is important to understand that, from a practical point of view, a ratio such as r = 1 is already quite large: it would correspond to the unlikely use of an information retrieval system

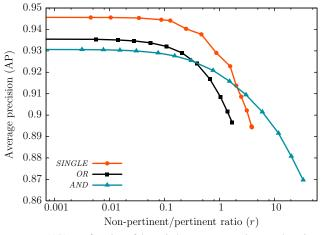


Fig. 2 Average Precision (AP) as a function of the ratio between no-pertinent and pertinent queries (r).

where every other query would be issued to hopelessly try to find information which can *not* actually be found in the indexed collection.

In Fig. 2 both the *SINGLE* and the *OR* curves appear to end prematurely, but this is just because *r* has reached the maximum possible values,  $r_{max}$ , for these types of queries in the relatively small test set used in the present experiments (see Table 2). In contrast, the *AND* curve can still go further down, since  $r_{max}$  in this case is very much larger (459), due to the huge amount of non-pertinent *AND* queries which are possible from the word-pair set described in Table 2. Consequently, only for *AND* queries the degradation of AP when the amount of non-pertinent queries is aggressively increased can be studied. Results of this study are presented in Fig. 3. It shows *Recall – Precision* (R-P) curves and the corresponding AP values for two extreme ratios of non-pertinent queries, namely r = 459 (already reported in [18]) and r = 0, along with the corresponding results for an intermediate, albeit very large ratio, r = 64.

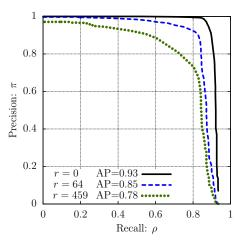


Fig. 3 Recall-Precision curves and AP results for word-pair AND query sets with extreme values of r.

It is fairly clear that most of the degradation is due to false positives produced when searching for non-pertinent word-pairs. Obviously, when trying to find a word-pair which does not actually exist in any of the test images, a perfect system should not produce any spot, unless the confidence threshold is set to 0. But a real system may spot, with non-negligible confidence, images containing words different but similar to those stated in the query. This typically tends to result in degradations of the spotting precision. It is thus gratifying to observe that, even in the most extreme case where the vast majority of queries are non-pertinent, the proposed multi-word KWS approach still provides a decent, usable precision-recall performance (AP=0.78).

To finish this section, Table 3 reports overall KWS performance in terms of AP, *R*-precision (RP) and maximum  $F_1$ -measure ( $F_1^*$ ) figures for low and moderate proportions of non-pertinent queries, r = 0 and r = 1. We can observe that the three query types behave very similarly, with good comparable performance for each r, and best performance obviously achieved in all the cases for r = 0.

**Table 3** Average Precision (AP), R-Precision (RP) and maximum  $F_1$ -measure ( $F_1^*$ ) for the three query sets considered and for *r* equal to 0 and 1.

	r = 0		r = 1			
	AP	RP	$F_1^*$	AP	RP	F <sub>1</sub> *
Single	0.946	0.915	0.933	0.927	0.907	0.909
Single OR	0.935	0.911	0.918	0.909	0.881	0.884
AND	0.931	0.913	0.929	0.919	0.899	0.920

It should be finally remarked that the performance achieved in all the cases, even the most adverse ones, is very good, as compared with results reported in recent works on segmentation-free single-word KWS. Moreover, many of these works, are based on query sets extracted from the test data which, as discussed throughout this paper, ensures that all the queries are pertinent (i.e., r = 0), typically helping to increase the KWS performance. Although not fully comparable with the current work (see comments in Sec. 4.1), the best result obtained in the ICFHR'14 KWS competition with the Bentham dataset only achieved a mean Average Precision (mAP)<sup>5</sup> of 0.42 for query-by-example (ObE) KWS. This result was later improved in [28], where a ObE KWS mAP of 0.72 was achived. The same paper also reported a mAP of 0.86 for QbS KWS, which is more directly comparable with the results of the present paper. Likewise, the winer of the ICDAR'15 KWS competition on the Bentham dataset, a system based on RNN, achieved a mAP of 0.87. Even though RNNs are the current state-of-the-art for HTR optical modelling, it is worth noting that the KWS performance obtained in the present work, based HMM optical models, is advantageously comparable with the best result of the ICDAR'15 KWS competition.

The high degree of usability of the results here presented can be witnessed first hand through real tests using the public demonstration system described in the following section.

<sup>&</sup>lt;sup>5</sup> In general terms, mAP is quite correlated with AP for measuring KWS performance. The use of mAP requires that all the queries are pertinent (see Sec. 4.2 for details).

## 6 Demonstration System

In order to provide a user-friendly interface that allows for public testing of the proposed multi-word KWS approach, a demonstrator<sup>6</sup> was implemented with the clientserver architecture shown in Fig. 4. It is composed of 4 different modules: *KWS Server*, *HTTP Server*, *Data Server* and *HTTP Client*.

The *KWS Server* module provides single-word confidence scores by looking up an inverted index, which is hierarchically organized in several levels: collection, book and page. It also implements the page-image level Boolean multi-word query logic and probability computations proposed in this work, along with a basic parser which understands the query-string syntax. The *HTTP Server* module is responsible of honoring normal requests from web clients and dynamically builds responses using the data obtained from the *KWS Server* and *Data Server*; that is, word location coordinates and corresponding document information, along with the handwritten text images to be displayed by the client. The *Data Server* is a database which provides the required information, page images and line bounding boxes, etc. Finally, the *HTTP Client* module implements the GUI. It is thus in charge of interacting with the users, allowing them to pose and edit the query strings, to send these query requests to the *HTTP Server* and to display the query results, namely the retrieved images and the bounding boxes of the spotted keywords.

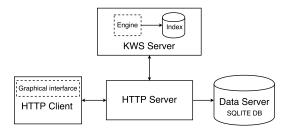


Fig. 4 KWS web demonstrator architecture.

Some technical specifications of the implemented client-server architecture shown in Fig. 4, are lasted below:

- KWS SERVER
  - Implements a RESTful API using HTTP
  - KWS searches are resolved using the KWS index
  - Each keyword maps to a subindex of items with their confidence score.
- HTTP SERVER
  - Resolves client requests and dynamically builds responses using PHP
  - Connects to the Data Server to obtain images, book titles, etc (SQL queries)

<sup>&</sup>lt;sup>6</sup> http://transcriptorium.eu/demots/kws/index.php

 Connects to the KWS Server to bypass the KWS query sent by the user and process the results (HTTP REST petitions).

- HTTP CLIENT
  - Sends standard HTTP requests to the HTTP Server
  - Web pages built using HTML and Javascript on the client side
- DATA SERVER
  - Stores all the static information from books: title, description, chapters information, pages information, page images and lines bounding boxes.

Boolean operators are represented by the characters "&&" or blank, "||" and "-" for the operators *AND*, *OR* and *NOT*, respectively. In addition, parenthesis "(" and ")" can be used to unambiguously group keywords and operators. Figs. 5 and 6 show search results at the book and the page levels, respectively, corresponding to the query string "(jail || prison) && (clean || easy)".

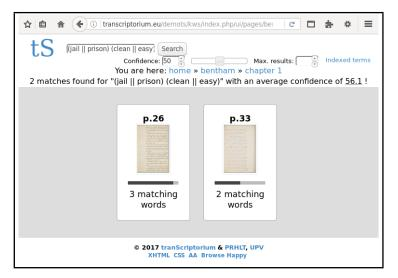


Fig. 5 KWS GUI displaying search results for the query "(jail || prison) (clean || easy)" at the book level.

## 7 Remarks, Conclusion and Future Work

Following the live-level, single-keyword, probabilistic KWS approach introduced in [29,27], in this paper we have presented simple but probabilistically consistent approximations to deal, at the page-image level, with queries consisting in Boolean combinations of single-keywords. We have also presented a study to evaluate the search performance of multi-keyword spotting based on these approximations.

The good results achieved support the interest of the proposed methods. Based on these methods a web-based demonstration system has been developed and details of this system are also presented in this paper.

☆ 自 4 (i) transcriptorium.eu/demots/kws/index.php/ui/shov G \* Ξ Â de-(jail || prison) (clean || easy) Search Confidence: 50 Indexed terms Max. results: You are here: home » bentham » chapter 1 » page 26 3 matches found for "(jail || prison) (clean || easy)" with an average confidence of 92.3 ← Previous | Next be allotted, and with a clean every week Auf. q. Each prisoner shall be constand separate bed and bedding constan sison shall at all proper © 2017 tranScriptorium & PRHLT, UP\ XHTML CSS AA Browse Happy

Fig. 6 KWS GUI displaying search results for the query "(jail || prison) (clean || easy)" at the page level.

A possible drawback of the KWS approach presented here is that it relies on a predefined lexicon, fixed in the training phase and therefore it does not support queries involving out-of-vocabulary keywords. To overcome this limitation, a KWS approach relying on character lattices rather than on word-lattices (see Sec. 2) can be used to compute the required line-level frame word posteriors for character strings which are likely to be real words. This idea has very successfully used in [4] to index the iconic French Chancery Collection, containing 80 000 images of densely handwritten text in medieval French and Latin.

It is important to remark that the probabilistic multi-word spotting framework formulated in Sec. 3 can be straighforwardly applied whithout any change to lexicon-free probabilistic indices. In fact, the lexicon-free system developped in [4] does fully support multiword Boolean *AND/OR/NOT* queries and can be tried on-line at http://prhlt-kws.prhlt.upv.es/himanis.

In future works we plan to extend the empirical work by studying the performance achieved for queries entailing more than two keywords and more complex Boolean expressions, including a variety of combinations of *OR*, *AND* and *NOT* operations. In that study we will also explore how the occurrence frequencies of training and testing words affect the search performance of multi-word queries. As commented in Sec. 4.4, one of our immediate plans is to test the impact of better optical modelling using Convolutional/Recurrent Neural Networks, as in [4], on the proposed probabilistic keyword search methods.

Acknowledgements This work was partially supported by the Generalitat Valenciana under the Prometeo/2009/014 project grant ALMAMATER, Spanish MEC under grant FPU13/06281, and through the EU projects: HIMANIS (JPICH programme, Spanish grant Ref. PCIN-2015-068) and READ (Horizon-2020 programme, grant Ref. 674943).

# References

- Andreu Sanchez, J., Romero, V., Toselli, A., Vidal, E.: ICFHR2014 Competition on Handwritten Text Recognition on Transcriptorium Datasets (HTRtS). In: Frontiers in Handwriting Recognition (ICFHR), 2014 14th International Conference on, pp. 785–790 (2014)
- Bazzi, I., Schwartz, R., Makhoul, J.: An Omnifont Open-Vocabulary OCR System for English and Arabic. IEEE Transactions on Pattern Analysis and Machine Intelligence 21(6), 495–504 (1999)
- Bluche, T., Hamel, S., Kermorvant, C., Puigcerver, J., Stutzmann, D., Toselli, A.H., Vidal, E.: Preparatory KWS Experiments for Large-Scale Indexing of a Vast Medieval Manuscript Collection in the HI-MANIS Project. In: 14th International Conference on Document Analysis and Recognition (ICDAR) (2017). Accepted
- Bluche, T., Hamel, S., Kermorvant, C., Puigcerver, J., Stutzmann, D., Toselli, A.H., Vidal, E.: Preparatory kws experiments for large-scale indexing of a vast medieval manuscript collection in the himanis project. In: 2017 14th IAPR International Conference on Document Analysis and Recognition (IC-DAR), vol. 01, pp. 311–316 (2017). DOI 10.1109/ICDAR.2017.59
- Boole, G.: An Investigation of the Laws of Thought on Which are Founded the Mathematical Theories of Logic and Probabilities. Macmillan, New York (1854)
- Causer, T., Wallace, V.: Building a volunteer community: results and findings from Transcribe Bentham. Digital Humanities Quarterly 6(2) (2012)
- España-Boquera, S., Castro-Bleda, M.J., Gorbe-Moya, J., Zamora-Martinez, F.: Improving offline handwritten text recognition with hybrid hmm/ann models. IEEE Transactions on Pattern Analysis and Machine Intelligence 33(4), 767–779 (2011). DOI 10.1109/TPAMI.2010.141
- Fischer, A., Wuthrich, M., Liwicki, M., Frinken, V., Bunke, H., Viehhauser, G., Stolz, M.: Automatic transcription of handwritten medieval documents. In: Virtual Systems and Multimedia, 2009. VSMM '09. 15th International Conference on, pp. 137–142 (2009). DOI 10.1109/VSMM.2009.26
- 9. Fréchet, M.: Généralisations du théorème des probabilités totales. Seminarjum Matematyczne (1935)
- Fréchet, M.: Sur les tableaux de corrélation dont les marges sont données. Ann. Univ. Lyon, 3<sup>°</sup> e serie, Sciences, Sect. A 14, 53–77 (1951)
- Graves, A., Liwicki, M., Fernández, S., Bertolami, R., Bunke, H., Schmidhuber, J.: A Novel Connectionist System for Unconstrained Handwriting Recognition. IEEE Transaction on Pattern Analysis and Machine Intelligence 31(5), 855–868 (2009)
- 12. Jelinek, F.: Statistical Methods for Speech Recognition. MIT Press (1998)
- Kneser, R., Ney, H.: Improved backing-off for N-gram language modeling. In: International Conference on Acoustics, Speech and Signal Processing (ICASSP '95), vol. 1, pp. 181–184. IEEE Computer Society, Los Alamitos, CA, USA (1995). DOI http://doi.ieeecomputersociety.org/10.1109/ICASSP. 1995.479394
- Kozielski, M., Forster, J., Ney, H.: Moment-based image normalization for handwritten text recognition. In: Proceedings of the 2012 International Conference on Frontiers in Handwriting Recognition, ICFHR '12, pp. 256–261. IEEE Computer Society, Washington, DC, USA (2012). DOI 10.1109/ICFHR.2012.236. URL http://dx.doi.org/10.1109/ICFHR.2012.236
- Lavrenko, V., Rath, T.M., Manmatha, R.: Holistic word recognition for handwritten historical documents. In: Document Image Analysis for Libraries, 2004. Proceedings. First International Workshop on, pp. 278–287 (2004). DOI 10.1109/DIAL.2004.1263256
- Manning, C.D., Raghavan, P., Schutze, H.: Introduction to Information Retrieval. Cambridge University Press, New York, NY, USA (2008)
- Marti, U.V., Bunke, H.: The iam-database: an english sentence database for offline handwriting recognition. International Journal on Document Analysis and Recognition 5, 39–46 (2002). DOI 10.1007/s100320200071
- Noya-García, E., Toselli, A.H., Vidal, E.: Simple and Effective Multi-word Query Spotting in Handwritten Text Images, pp. 76–84. Springer International Publishing, Cham (2017). DOI 10.1007/978-3-319-58838-4\_9. URL http://dx.doi.org/10.1007/978-3-319-58838-4\_9

- Pratikakis, I., Zagoris, K., Gatos, B., Louloudis, G., Stamatopoulos, N.: Icfhr 2014 competition on handwritten keyword spotting (h-kws 2014). In: Frontiers in Handwriting Recognition (ICFHR), 2014 14th International Conference on, pp. 814–819. IEEE (2014)
- Puigcerver, J., Toselli, A.H., Vidal, E.: Icdar2015 competition on keyword spotting for handwritten documents. In: Document Analysis and Recognition (ICDAR), 2015 13th International Conference on, pp. 1176–1180. IEEE (2015)
- Riba, P., Almazn, J., Forns, A., Fernndez-Mota, D., Valveny, E., Llads, J.: e-crowds: A mobile platform for browsing and searching in historical demography-related manuscripts. In: Frontiers in Handwriting Recognition (ICFHR), 2014 14th International Conference on, pp. 228–233 (2014). DOI 10.1109/ICFHR.2014.46
- Robertson, S.: A new interpretation of average precision. In: Proc. of the International ACM SIGIR conference on Research and development in information retrieval (SIGIR '08), pp. 689–690. ACM, New York, NY, USA (2008). DOI http://doi.acm.org/10.1145/1390334.1390453
- 23. Romero, V., Toselli, A.H., Vidal, E.: Multimodal Interactive Handwritten Text Transcription. Series in Machine Perception and Artificial Intelligence (MPAI). World Scientific Publishing (2012)
- Sánchez, J.A., Romero, V., Toselli, A.H., Vidal, E.: ICFHR2016 Competition on Handwritten Text Recognition on the READ Dataset. In: 15th International Conference on Frontiers in Handwriting Recognition (ICFHR'16), pp. 630–635 (2016). DOI 10.1109/ICFHR.2016.0120
- Toselli, A., Vidal, E.: Handwritten Text Recognition Results on the Bentham Collection with Improved Classical N-Gram-HMM methods. In: 3rd International Workshop on Historical Document Imaging and Processing (HIP15), pp. 15–22 (2015)
- Toselli, A.H., Juan, A., Keysers, D., González, J., Salvador, I., Ney, H., Vidal, E., Casacuberta, F.: Integrated Handwriting Recognition and Interpretation using Finite-State Models. Int. Journal of Pattern Recognition and Artificial Intelligence 18(4), 519–539 (2004)
- 27. Toselli, A.H., Vidal, E., Romero, V., Frinken, V.: HMM Word Graph Based Keyword Spotting in Handwritten Document Images. Inf. Sci. 370(C), 497–518 (2016). DOI 10.1016/j.ins.2016.07.063. URL https://doi.org/10.1016/j.ins.2016.07.063
- Vidal, E., Toselli, A.H., Puigcerver, J.: High performance query-by-example keyword spotting using query-by-string techniques. In: Proc. of 13th ICDAR, pp. 741–745 (2015)
- Vidal, E., Toselli, A.H., Puigcerver, J.: Lexicon-based Probabilistic Keyword Spotting in Handwritten Text Images (2017). Submitted to IEEE Transactions on Pattern Analysis and Machine Intelligence
- Vinciarelli, A., Bengio, S., Bunke, H.: Off-line recognition of unconstrained handwritten texts using HMMs and statistical language models. IEEE Transactions on Pattern Analysis and Machine Intelligence 26(6), 709–720 (2004)
- Young, S., Evermann, G., Gales, M., Hain, T., Kershaw, D.: The HTK Book: Hidden Markov Models Toolkit V3.4. Microsoft Corporation & Cambridge Research Laboratory Ltd (2009)
- Young, S., Odell, J., Ollason, D., Valtchev, V., Woodland, P.: The HTK Book: Hidden Markov Models Toolkit V2.1. Cambridge Research Laboratory Ltd (1997)
- Zhu, M.: Recall, Precision and Average Precision. Working Paper 2004-09 Department of Statistics & Actuarial Science - University of Waterloo (2004)